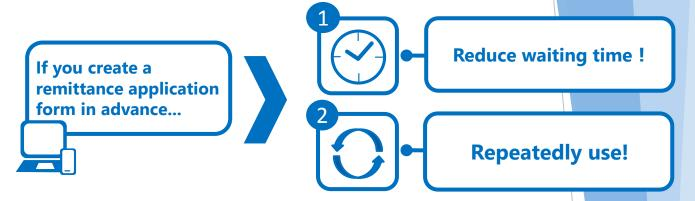
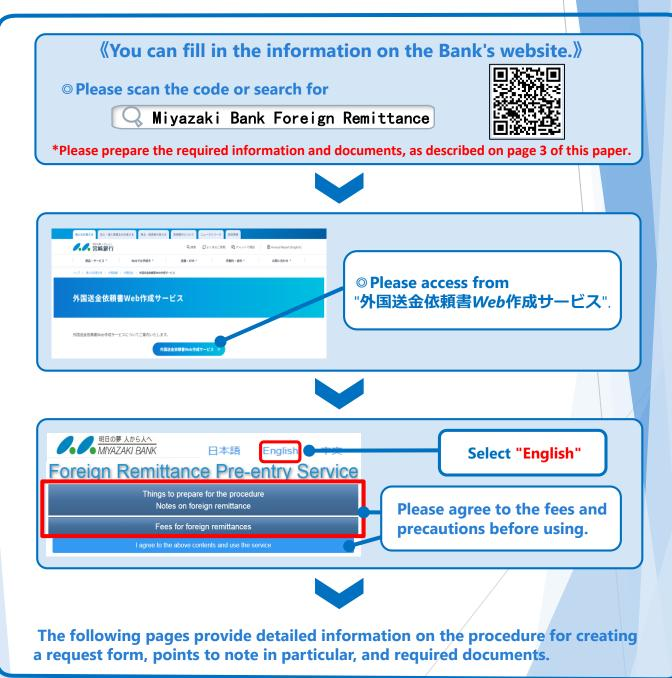
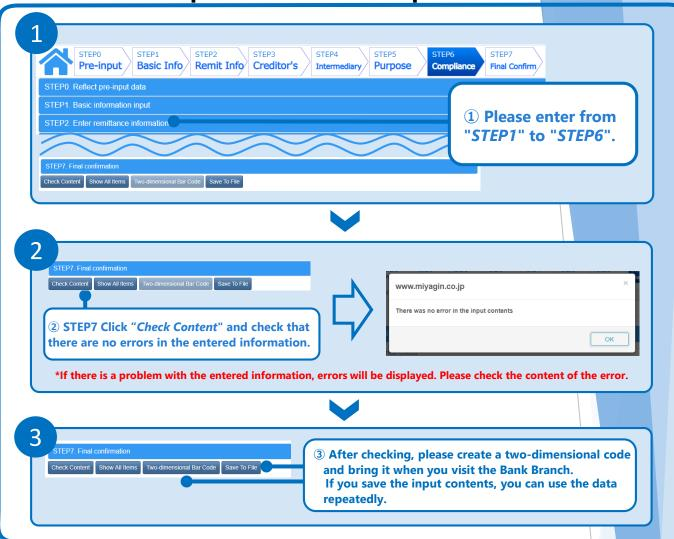
# For customers requesting foreign remittance

"Foreign Remittance Request Form Web Creation Service"





# 1. Remittance request form creation procedure



# 2. Points to note in particular



# 3. Information required

## Beneficiary bank information

- BANK NAME
  - We may ask you to check SWIFT CODE (a code that identifies bank).
  - You may be asked to specify a transit bank.
  - Depending on the country where the recipient bank is located, a country-specific bank identification code may be required.
- O BANK BRANCH OR BRANCH ADDRESS
- CITY AND COUNTRY
  - Please be sure to enter the state name for the United States, Canada, and Australia, and the province name for China.

## Information about the recipient

- O BENEFICIARY'S FULL NAME
  - Full name must be entered. Initials such as middle names are not allowed.
- BENEFICIARY'S ADDRESS AND COUNTRY
  - · Address using P.O.BOX is prohibited.
  - If the destination country is Canada, you need the postal code, and if the destination country is South Korea, you need the beneficiary's phone number.
- BENEFICIARY'S ACCOUNT NO.
  - For European countries that adopt IBAN, an IBAN is required. (IBAN: A code that identifies the country where the account is located, bank name, branch, and account number)

#### **OPURPOSE OF THE REMITTANCE**

Please declare the detailed purpose of remittance in English.
 ex) LIVING EXPENSES, TRANSFER, GRANDCHILD'S ADMISSION GIFT MONEY

# 4. Documents required

### Oldentification

ex) Residence card, Passport, Individual Number Card

# Observation of the confirm of the

## O Documents that confirm the purpose of remittance

- OYou may be required to present documents that can confirm the details of the transaction, such as the source of the remitted funds, the purpose of the remittance, and the background of the transaction. Olf you have any other documents related to the transaction, please bring them with you.
- Passbook and seal
- **© Two-dimension code**

Please prepare by above the steps, bring the necessary documents, and visit a nearby branch that accepts foreign remittances.
For other details, please see the "Foreign Remittance(外国送金)" page on our website.